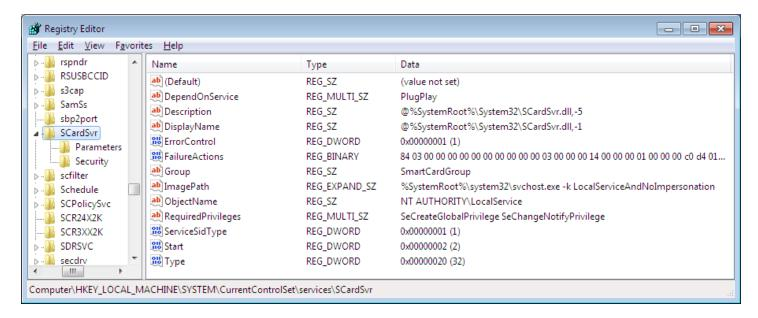
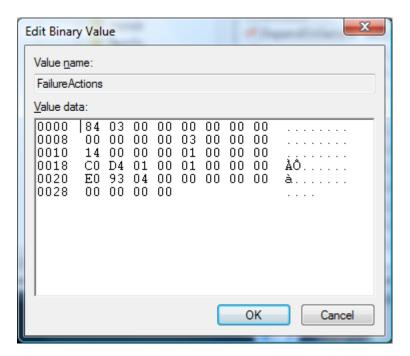
Click Start, type: *regedit.exe* in the white search box. Back up your registry before proceeding. Instructions: http://windowsxp.mvps.org/registry.htm

Navigate down to: HKEY LOCAL MACHINE\SYSTEM\CurrentControlSet\Services\SCardSvr

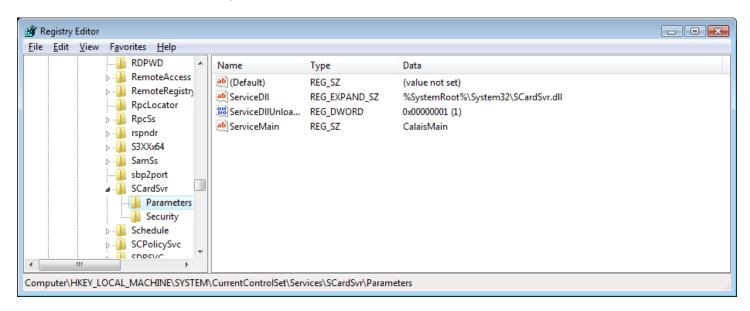
Mirror your computer to these settings.



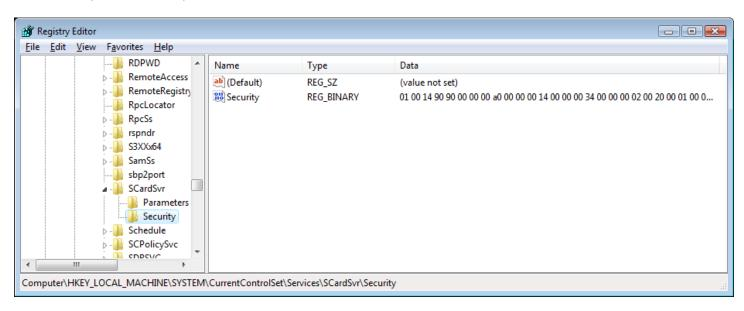
FailureActions Data



Go to the Parameters folder to verify this information.



Go to Security folder to verify this information



Here is the binary information for the Security folder. Follow the numbers down the left side.

